GED Analytics®: A User's Review and Discussion

Atlanta 2022



In this session, we will

- GED Analytics 101
- Review GED Analytics review each tab, key data and new features
- Review additional reports available to users
- Answer your Questions



502 and 403 error

🗧 Explore / External / ... / GED Analytics / Candidate Drilldown 🖞

🛄 Device Layouts 🕒 Data Sources 📔 📿 📑 🤗 🕂

Т

Server Error

502 - Web server received an invalid response while acting as a gateway or proxy server.

There is a problem with the page you are looking for, and it cannot be displayed. When the Web server (while acting as a gateway or proxy) contacted the upstream content server, it received an invalid response from the content server.

Most recent updates

- Test Center State code added to the Test Center Comparison report on the Performance summary tab
- Prep Center name added to Candidate drill report
- Student pass status added to Test drill report
- These reports are added to the *External reporting folder* for users to download as and when needed
 - GED Tester's Test and Demographic data
 - Users with only Explorer access can view
 - GED Key Metrics report
 - Users can filter for Fiscal year or Calendar year
 - GED Test Taker Journey Breakdown
- Logged for future enhancement
 - Date filter on the tabs spins at Start date and End date before refreshing the metrics data
 - No default date dashboard maybe an option to improve performance
 - 90 Day Seat Availability Report working to make it available in Additional Folder

Test Center State code added to the Test Center Comparison report on the Performance summary tab

Test Center Comparison

test_center_id	test_center	Test Center Name	Test Ta 🖅	First Time	Passers Pa	ass Rate	GED Test Avg	. Math Avç	g. RLA Avg.	Scien Avg.	Socia
66861	FL	Miami Dade College - Kendall Campus	296	116	100	62%	703	148	149	154	153
68911	FL	Pinellas Technical College - Clearwater Campus	294	173	157	78%	889	148	153	155	154
69914	AZ	Pima Community College Downtown Campus	293	122	118	76%	689	149	154	156	154
69103	AZ	Rio Salado Northern	283	112	111	72%	633	148	153	154	153
67645	FL	School Board of Osceola Co Adult Learning C.O.	282	115	93	62%	739	146	150	152	149
87455	NY	Mid-Manhattan Adult Learning Center	280	67	11	15%	614	139	142	144	144
67352	GA	Augusta Technical College	274	108	84	54%	717	144	148	151	147
66266	FL	Sheridan Technical College - Bldg 1	271	129	124	76%	705	147	152	153	152
66736	GA	Atlanta Technical College	270	134	125	69%	709	146	152	153	151
85954	FL	ACE Testing West Palm Beach	266	98	95	63%	691	146	149	153	150
	-										

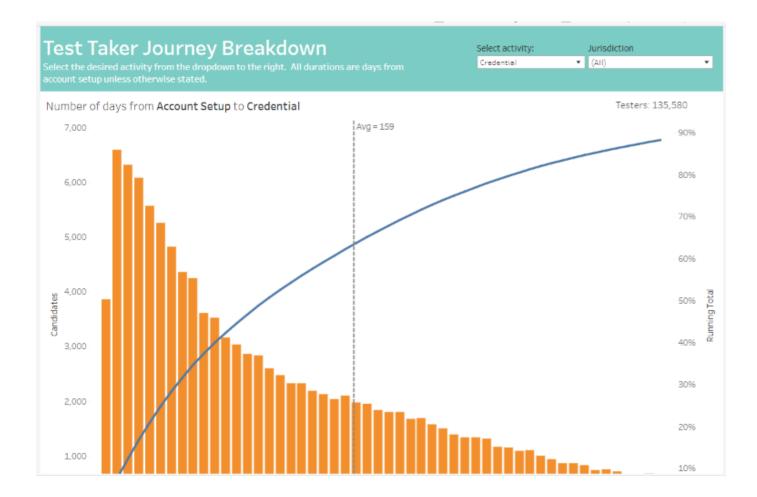
Prep Center name added to Candidate drill report

est Summary	Test Taker Summary	Performance Summar	y Demographics Summ	ary Appointment Summ	ary Passed			est Drilldown
	All					Start Date 1/1/2022	End Date 6/30/2022	Jurisdiction Name (All)
	Student Age (All)	Gender (All)	Last Year Income	Highest Grade Comple	Prep Center (All)	Student Sta	atus Prep C	
	Postal Code (All)	Inmate (All)	Race (All)	Option Program (All)	Test Center (All)	Candidates	Tested at: Ethnicity (All)	•
andidate Leve	el Selection	_ П						
		•						
	te Level Drill re	eport 7						
61,397 Tota	te Level Drill re	t shown 30K.	n Date of address		city	zip	state Joi	urney credenti

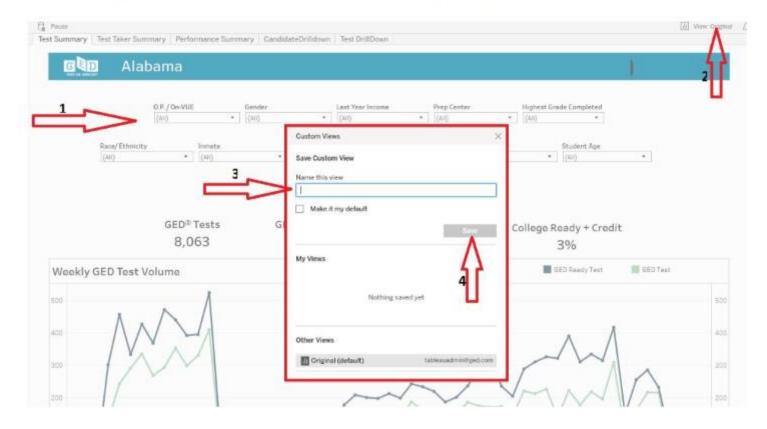
Student pass status added to Test drill report

st Summary	Test Taker Summary	Performance Summary	Demographics Summa	ry Appointment Summary	Passed 3 of 4 Modules	Candidate Drilldown Test	Drilldown
					Start Date	End Date	Jurisdiction Name
	Alaska				1/1/2022	6/30/2022	Alaska
	Student Age (AII) Postal Code (AII)	(AII) Inmate	(AII) • (AII)	est Grade Compl Prep Center (AII) on Program Test Center (AII)	Student Stati (All) Candidates Te (All)	ested at: Ethnicity (All)	П
iest Taker Selec GED Tests Test Leve 1,420 <i>Total 1</i>	el Drill report	• n 30K.					₩ V
EXA	M_S NAME	address1 phone	email city	zip state Gen	der voucher lan	guag exam_st score	Journey
0000		0.0 500 00700400		00500 11/ 11/1		4/2/2022 457	True
							False
							True
							False
							False
							True
							True
							False
							False

Test Taker Journey Breakdown – In Folder Jurisdiction \rightarrow Additional Reports



Original/Custom View: A custom view is a saved version of the view with your selections and filters applied. Since views are interactive, custom views let you save your filters, sorts, or selections, without making changes to the underlying view.



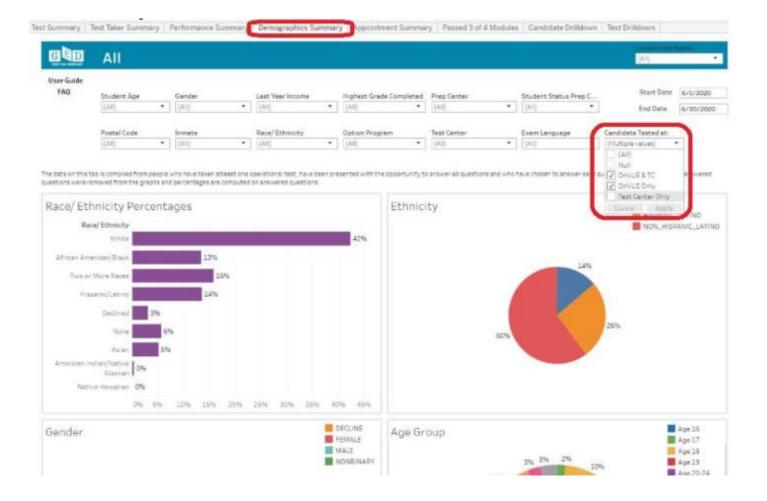
OP Test Taker Summary

GQD	All												(AIC)	anc.
User Guide FAQ														
	Student Age		Gender		Last Year Income		Highest Grad	Compl.	Prep Cetter ((AII)		Student Status Prep C	-	Start Date	6/1/2020
	((44)	÷	(out)	0.5	1040		1059		Hach	~	(140		End Date	6/30/202
	Postal Code		Inmate		Race/Ethnicity		Option Progra	100	Test Center		Exam Language	Candidates Test	ed at	
	((AI))		(3.0)		(84)		(ald		(A+3		(40)	(2.11)		
			om accou 12,455	ints	1000 Contraction (100	230			7,631		Pas 4	5 Test Center	Only	
		No	o Appts		First Time	Ast	Takers	Rep	eat Test Ta	aker	s First Tin d	Compreser	and the second se	
		3	7,917		5,	956			954		6,2	59		
ass Rates					-	S.R	ate		Na	tion	al Pass Rate	ŕ		
ith applied						62%	6			(62%			
at'l Dage	Rates:			12n	nths	Ц.		2014	Series		Last Caler	dar Year		
at 1 r ass														

OP Performance Summary

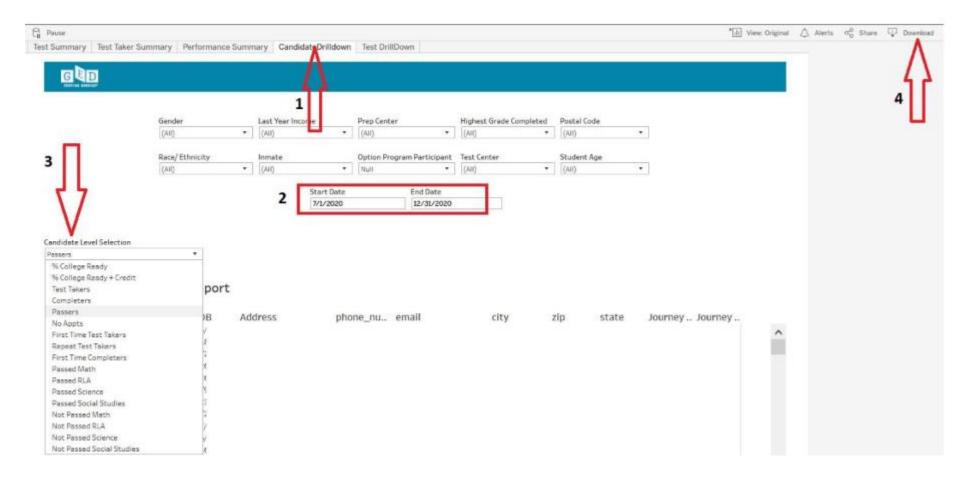
GUD	All									(Arg.	ri Barra
r Guide AQ	Student Age	Gender		Last Year Income		Highest Grade Completed			Student Status Prep Co.	Start Dat	# 6/1/2020
	(14)	• (Ail)	•	(41)		(84) •		*	(AII) •	End Date	6/30/2020
	Postal Code	innute		Rece/Ethnicity		Option Program	Test Center		Examilanguage	Cardonales nester at	
	[(AIS	• (Ail)		(A1)		(A0) •	(40)	*	(44)	(Multiple velues) * (All) Null (2) OW/UE & TC	1
		Test Take 1,367	rs (GED Test 2,364	G	ED Ready Test 3,332	College Re 19%		/ College R	ac 2 OniVUE Only Test Center Only Cancer Apply	J
		2,501									
		Passed 1	Test	Passed	2 Te	ests P	assed 3 Tests		Passed	4 Tests	
	0			Passed 17	-	ests P	assed 3 Tests 129		Passed - 39		
	Mati First Time F	Passed 1 644		17 A	-	Science First Time Passer	129 s	ocia			5

OP Demographics Summary

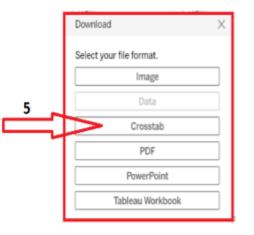


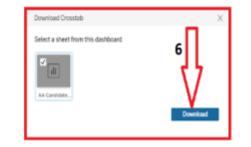
How to download Reports

Users who have Explorer level access can download Candidate level data and Test Level data. Depending on the level of report you need click on either of the tabs. For efficient performance we recommend downloading max six months of data at any time. There are several most widely used precrafted Metrics reports readily available for download.



Once you click the Download button





Rave Reviews

- This is very cool! Thank you I was able to navigate there without problem. - RI for GED Tester's Test and Demographic data
- Thank you so much for getting that state column added so quickly to the Test Center Comparison. That one little thing made my weekly report this morning so much easier! KY
- I must get in and explore. Thank you for listening and making requested changes. This was quick!! KS
- Thanks for the great work you have done on this project! We appreciate you!